

Direct in-room humidification

Relative humidity can be controlled using systems installed in the ducting or directly in the room. For retrofits without an adequate air distribution system for traditional ducted humidification, a direct in-room solution is more effective, reducing costs and avoiding the need for major building work.

CAREL offers a wide range of in-room humidifiers, ideal for both small and large spaces. Simple and flexible installation make them perfect for retrofits.

Correct installation of the distribution system is essential to ensure uniform humidification and avoid condensation on nearby objects.



Solutions for industry and comfort

In many industrial processes, including printing, tobacco, plastics and textiles, production capacity and final product quality are considerably affected by relative humidity, which needs to be precisely managed and monitored inside the production plant.

Public and private spaces need the right humidity to ensure personal comfort.

In-room adiabatic humidification

CAREL adiabatic humidifiers have different technologies and configurations, yet all share the same purpose: to create water droplets that are as small as possible, so as to reduce the absorption distance in the air. The water evaporates spontaneously, obtaining the dual effect of increasing the relative humidity and lowering the air temperature due to the evaporative cooling effect (each kg of evaporated water produces a cooling effect of around 690 W).

The chosen solution is always a compromise between technical performance, surrounding conditions and return on investment.

In-room isothermal humidification

The CAREL range of isothermal humidifiers guarantees total hygiene, through the use of steam. Isothermal solutions are especially suitable for tight spaces. Steam is in fact easily absorbed by the surrounding air, increasing relative humidity without significantly affecting the temperature.



Absorption distance

In-room humidification requires a suitable amount of free space for absorption, which must be carefully evaluated during the design phase.



Airborne dust

The right level of relative humidity helps reduce airborne dust, avoiding problems for both the production process and operators.



Easy installation

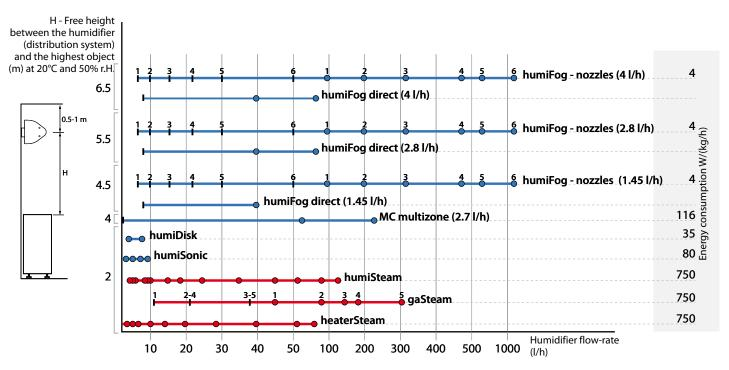
CAREL in-room solutions guarantee easy installation without major work to the existing structure.

Adiabatic or isothermal solution

The table below summarises the main features of CAREL's solutions. By identifying the required humidification load on the horizontal axis and moving upwards to the available free height (value on the left),

the intersection represents the possible technical solutions. Where multiple solutions are possible, the choice can be made considering other requirements.

The radial charts shown below compare the main key points of the different solutions.



Key

- humidifier size: isothermal red, adiabatic blue
- minimum humidifier capacity
- 1-1 when on the same line, these identify the minimum and maximum humidifier capacity respectively



Guaranteed hygiene

All CAREL humidifiers, except those with immersed electrodes, can be combined with a reverse-osmosis water treatment system to reduce maintenance requirements and ensure maximum hygiene.

The WTS (Water Treatment System) is available in the Large 160-1200 l/h (left) and Compact 12-80 l/h (centre) versions. The UV lamp (right) can be added to eliminate any bacteria present in the water.



Key











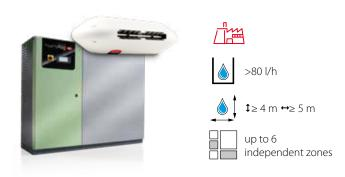


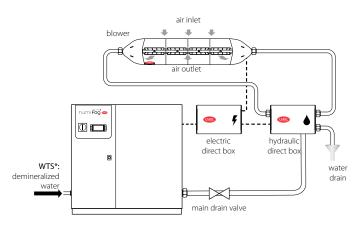
Adiabatic range

Humidification and evaporative cooling with very low operating costs. The absorption distances must be carefully evaluated to avoid condensation.

HumiFog multizone direct (UA)

Technology: pressurised water humidifier





Suitable for managing medium and high humidification loads. The possibility of up to six independent zones, and a wide range of sizes (up to 1000 l/h), make this solution ideal for retrofits in industrial environments, where traditional ducted humidification is not possible.

Operating principle

The installation configuration includes a main water line kept at high pressure by the pumping station. The modulation steps are connected to the pumping station using the direct boxes (water and electric), used to interface humiFog Multizone to the blowers.

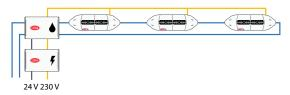




Distribution layouts

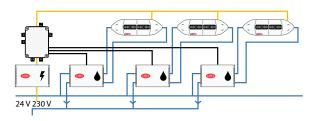
Layout 1 - Installation: simple. Flexibility: average

Suitable for installations where the length of the water line between the fill and drain valves is less than or equal to 30 m.



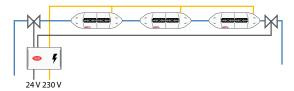
Layout 3 - Installation: complex. Flexibility: high

Suitable for installations where control is required over each blower, enabling and disabling them as needed.



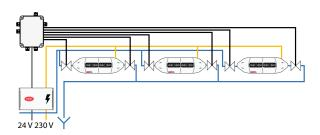
Layout 2 - Installation: simple. Flexibility: average

Suitable for large installations where water can be drained at the end of the line.



Layout 4 - Installation: complex. Flexibility: high

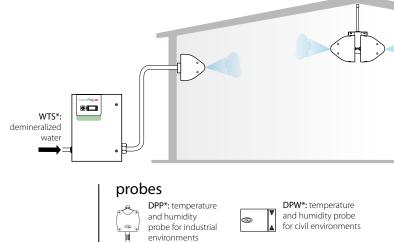
Suitable for installations where high flexibility and precision are required.



HumiFog direct (UA)

Technology: pressurised water humidifier





Designed for medium-sized industrial environments, combining maximum reliability with low operating costs. The electronic valves fitted inside the cabinet are used to manage the blowers and make the system easier to install, adapting to any context, even the most complex ones. The unit can be managed on a local network via webserver, and comes with the most common communication protocols: Modbus®, Bacnet™ via Ethernet and RS485.

Control cabinet

The powerful and high-performance pumping station can deliver water at a constant pressure of 70 bars, for maximum performance with very low energy consumption (4 W/(kg/h)). The system can manage two different zones, with different set points.

Capacity modulation is managed using the PWM principle (pulse width modulation), for precise and reliable humidity control. Two pumping stations are available, 40 l/h and 80 l/h.



Absorption heights with 1.45 l/h nozzles depending on the set point

RH	1.45 l/h nozzles										
80	5.5	5.5	5.5	5.5	5.5	5.5	5.5	5.5	5.5	5.5	5.5
70	5	5	5	5	5	5	5	5	5	5	5.5
60	5	5	5	5	5	5	5	5	5	5	5
50	4.5	4.5	4.5	4.5	4.5	4.5	5	5	5	5	5
40	40 4.5 4.5 4.5 4.5 4.5 4.5 4.5 4.5 4.5 4.5										
30	30 4 4 4 4 4 4 4 4 4 4 4										
15 16 17 18 19 20 21 22 23 24 25											
Temperature											

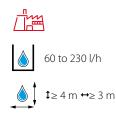
Absorption heights with 2.8 l/h nozzles depending on the set point

RH		2.8 l/h nozzles									
80	7	7	7	7	7	7	7	7	7	7	7
70	6.5	6.5	6.5	6.5	6.5	6.5	6.5	6.5	6.5	6.5	6.5
60	6	6	6	6.5	6.5	6.5	6.5	6.5	6.5	6.5	6.5
50	5.5	5.5	5.5	5.5	5.5	5.5	6	6	6	6	6
40	40 5.5 5.5 5.5 5.5 5.5 5.5 5.5 5.5 5.5 5.										
30	30 5 5 5 5 5 5 5 5 5 5										
15 16 17 18 19 20 21 22 23 24 25											
Temperature											

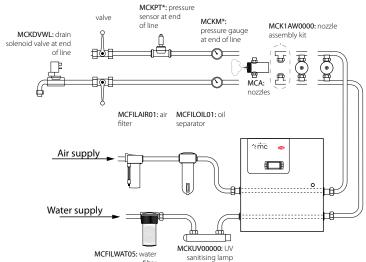
mc multizone (MC)

Technology: compressed air humidifier









Compressed air and water humidifier, the ideal solution when a compressed air system is already available in the building, as is often the case in the industrial sector. The main target applications are printing, textiles, wood industries and food cold stores. The humidifier can communicate via Modbus®, LON, TCP/IP and SNMP using a special additional card.

Control cabinet

The pumping stations are available in the 60 l/h or 230 l/h versions, while the Master/Slave configuration can be used to manage up to 6 independent zones.



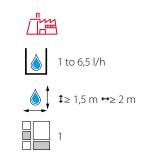


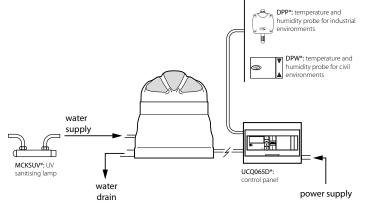
Probes

humiDisk (UC)

Technology: spinning disk humidifier







Stand-alone spinning disk humidifier available in sizes from 1 l/h to 6.5 l/h. Simple and efficient solution for cold stores or places where precision is not required and operating conditions are extreme.


The humidifier, in fact, thanks to IPX4 protection, can operate across a wide range of temperature and humidity conditions (0 to 35°C, 0 to 100% RH)



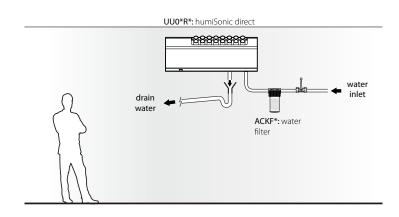
humiSonic direct (UU)

Technology: ultrasonic humidifier









Ideal for small humidification loads (0 to 20 l/h) and where compactness, low noise and short absorption distances are required. Ease of droplet absorption and low noise make it ideal for comfort applications in public places. Its compact dimensions and high performance mean it can be used

for small- and medium-sized mission-critical applications. Available in 2-4-6 and 8 l/h sizes with 0 to 100% capacity modulation thanks to PWM technology. Energy saving is guaranteed, with power consumption of less than 80 W/(kg/h)



Humidification load required, based on the volume of the room or the air flow-rate

Floor area (m²)	Outside air flow- rate (m³/h)	Humidifier load (kg/h)		
35	101.5	1		
50	145	1.5		
70	203	2		
90	261	2.6		
100	290	2.9		
150	435	4.4		
200	580	5.9		
250	725	7.3		
300	870	8.8		
350	1015	10.2		
400	1160	11.7		
500	1450	14.6		
600	1740	17.6		

The humidification load is estimated based on the amount of outside air introduced into the room, considering the following winter conditions:

- Outside air conditions: -9.9 °C/44% rH;
- Set point conditions: 22 °C, 55% rH

The conditions vary from region to region. Contact Carel personnel for a customised evaluation.



Evaporative cooling

Atomisation of water naturally lowers the air temperature, saving on cooling system power and humidifying at the same time. In winter, however, if there is no thermal load, the heating system needs to provide heat in order to counteract the evaporative effect.

Isothermal range

High absorption efficiency and guaranteed hygiene without requiring additional components, thanks to the use of steam.

heaterSteam (UR)

Technology: heater humidifier



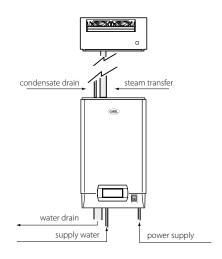


Ideal for installations with low and medium humidification loads, where high precision, reliability, low maintenance and hygiene are required, and where the free height available for absorption is limited.

Modulation with PWM technology (0 to 100%), Master/Slave function for up to 20 units, and electronic safety systems for humidifier operating flexibility and complete reliability.

It can operate on demineralised water so as to drastically reduce the frequency of maintenance.

The humidifier can be managed on a local network via webserver, and comes with the most common communication protocols: Modbus® and Bacnet™ on both serial and Ethernet ports; CAREL protocol on BMS serial port.





☑ UE ☑ UR

humiSteam (UE)

Technology: immersed electrode humidifier



This is the ideal solution for low and medium humidification loads, where high precision is not required but hygiene is essential. The software automatically manages the humidifier according to the type of feedwater, so as to reduce the frequency of maintenance.

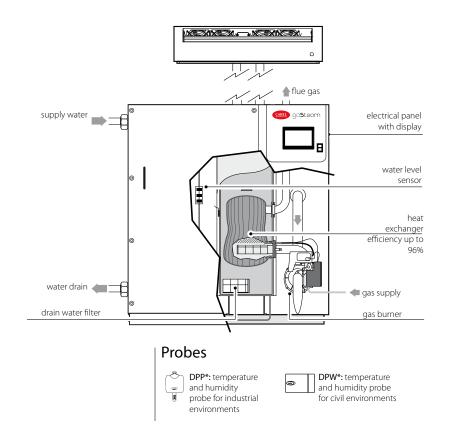


It can only operate on mains water, and the cylinders are easy to replace or open and descale (optional cylinder model). The humidifier is designed to allow these to be replaced very quickly.



Steam blowers

CAREL steam blowers are available in two versions, depending on humidifier capacity. The distributor on the left (VSDU0A003) can handle up to 18 kg/h, while the one on the right (VSDBAS0001) can handle up to



gaSteam (UG)

Technology: gas-fired humidifier



Suitable for industrial applications where it is cost-effective to exploit the low cost of gas compared to electricity. Installation requires qualified personnel, due to the use of gas as the energy source.

The humidifier can be managed on a local network via webserver, and comes with the following communication protocols: Modbus® and Bacnet™ on

serial and Ethernet ports; CAREL protocol on BMS serial port. Specific models are available for outdoor installation (IAS 12-94) to avoid having gas sources inside the building.

It can operate on demineralised water so as to drastically reduce the frequency of maintenance.



compactSteam (CH)

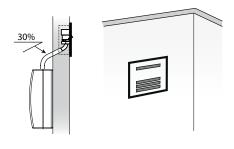
Technology: immersed electrode humidifier



Easy installation

Precision Capacity

Energy Easy absorption saving



45 kg/h. For higher humidifier capacity, several blowers can be combined together, according to the steam outlets available on the humidifier.

Ideal for low loads, and available with both built-in blower and wall-mounted blower.

It can only operate on mains water, and the cylinders are a normal spare part for replacement, following the build-up of scale inside. The humidifier is designed to allow these to be replaced very quickly.



Steam blower Flush-mount model (VRDCH*)

Services

CAREL offers a wide variety of services, ranging from technical consultancy in the design stage, to supervision systems for site monitoring and management

Local supervision

Webserver

The built-in webserver allows a simple internet browser to configure and monitor the entire humidification system from a PC or tablet, connected to the local network. The webserver is available on the following humidifiers: heaterSteam, gaSteam, humiFog Direct.



Boss

Boss is the CAREL range of local supervisors. Ample configuration flexibility, customisation of maps, integration of Bacnet™, Modbus® and LonWorks® protocols, and a humidification plug-in, guarantee ease of use and continuous monitoring of the humidified space.

Boss and boss mini differ regarding the number of devices they can manage, 300 and 50 respectively.





Remote supervision

tERA

tERA is the new CAREL cloud platform for site management and monitoring.

The tERA subscription offers simple and immediate system connectivity.
Users can freely choose which

communication channel to use for the system: the platform uses either a UMTS wireless channel or Ethernet line, with secure and reliable solutions.



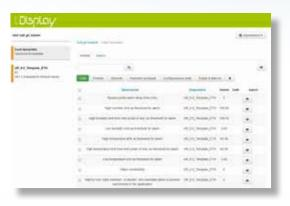
tDisplay

Designed for the end user, this allows simple remote control of connected devices, signals any alarms, in the same way as if the user were physically in front of the unit.

tService

tService is the tERA platform service intended for service centres. tService makes maintenance faster and more efficient, with a ready-to-go remote control solution for service centres. Functions available on activating tService:

- · Read and write variables in real time;
- Alarm management with notification by email:
- Reports and graphs with up to 300 variables;
- · Live trends.





Other services

Service	Part number	Humidifier type
Technical support and site inspection	-00PSTS000	Valid for all humidifiers
Training on CAREL products	-00TRNG000	Valid for all humidifiers
Kick off meeting	-00COMMKF0	Valid for all humidifiers
Commissioning	-00COMM000	Valid for all humidifiers
Commissioning + Cloud Connectivity	-00COMMS00	Valid for heaterSteam and gaSteam

Documentation available

	Product	P/N-language
	WTS Large	+0300016IE; +0300016F; +0300016SP; +0300016C; +0300016R; +0300016SV
	WTS Compact	+0300017IE; +0300017FD; +0300017ES; +0300017CS; +0300017RU; +0300017SV;
	humiFog Multizone	+0300067IT; +0300067EN; +0300067FR; +0300067DE; +0300067ES; +0300067RU; +0300067ZH
	humiFog Direct	+0300073IT; +0300073EN; +0300073FR; +0300073DE; +0300073ES; +0300073RU; +0300073SV;
- A	MC	+030221980 - Italian; +030221981 - English; +030221982 - French; +030221983 - German; +030221984 - Spanish; +030221987 - Dutch
	humiDisk	+030222020 - Italian/English; +030222021 - French/German; +030222022 - Spanish/English; +030222023 - Russian

	Product	P/N-language
88888889	humiSonic Direct	+0300063IT; +0300063EN; +0300063FR; +0300063DE; +0300063ES; +0300063PT; +0300063RU; +0300063SV
	compactSteam	+030222070 - Italian/English; +030222071 - French/German; +030222072 - Spanish; +030222074 - Swedish
(M)	humiSteam	+0300040IT; +0300040EN; +0300040FR; +0300040DE; +0300040ES; +0300040PT; +0300040RU; +0300040SV; +0300040ZH; +0300040ET; +0300040FI
(M)	heaterSteam	+0300075IT; +0300075EN; +0300075FR; +0300075DE; +0300075ES; +0300075PT
	gaSteam	+0300090IT; +0300090EN; +0300090FR; +0300090DE; +0300090ES; +0300090PT

IE: Italian/English FD: French/German SP: Spanish/Portuguese IT: Italian EN: English

FR: French DE: German ES: Spanish PT: Portuguese CS: Czech

RU: Russian SV: Swedish 7H: Chinese ET: Estonian FI: Finnish

Headquarters ITALY

CAREL INDUSTRIES HQs Via dell'Industria, 11 35020 Brugine - Padova (Italy) Tel. (+39) 0499 716611 Fax (+39) 0499 716600 carel@carel.com













For more information

CAREL Poland - www.carel.pl ALFACO POLSKA

CAREL Asia - www.carel.hk

CAREL Australia - www.carel.com.au

CAREL Central & Southern Europe - www.carel.com

CAREL Czech & Slovakia - www.carel.cz

CAREL spol. s.r.o.

CAREL Deutschland - www.carel.de

CAREL China - www.carel-china.com

CAREL France - www.carelfrance.fr

CAREL Korea - www.carel.kr

CAREL Ibérica - www.carel.es

CAREL Ireland - www.carel.ie

FarrahVale Controls & Electronics Ltd.

CAREL Italy - www.carel.it

CAREL India - www.carel.in

CAREL Japan - www.carel-japan.com

CAREL Mexicana - www.carel.mx

CAREL Middle East - www.carel.ae

CAREL Nordic - www.carelnordic.se

CAREL Russia - www.carelrussia.com CAREL South Africa - www.carelcontrols.co.za

CAREL Sud America - www.carel.com.br

CAREL Thailand - www.carel.co.th

CAREL Turkey - www.carel.com.tr

CFM Sogutma ve Otomasyon San. Tic. Ltd.

CAREL U.K. - www.careluk.com

CAREL U.S.A. - www.carelusa.com



CAREL INDUSTRIES S.p.A. knowledge and belief, the information contained nerein is accurate and reliable as of the date of publication. However, CAREL INDUSTRIES S.p.A. does not assume any liability whatsoever for the accuracy and completeness of the information presented without guarantee or responsibility of any kind and makes no representation or warranty, either expressed or implied. A number of factors may affect the performance of any products used in conjunction with user's materials all of which must be taken into account by the user in producing or using the products. The user should not assume that all necessary data for the proper evaluation of these products are contained herein and is responsible for the appropriate, safe and legal use, processing and handling of CAREL's products. The Information provided herein does not relieve the user from the responsibility of carrying out its own tests, and the user assumes all risks and liabilities related to the use of the products and/or information contained herein. © 2019 CAREL INDUSTRIES S.p.A. All rights reserved.